PASIR RIS

Where It All Connects



Site Plan

LEVEL 3

- 1 ARRIVAL LOUNGE
- 2 BICYCLE CLUB

LEVEL 4

WELCOME DUNE

- 3 THE AVENUE
- 4 MIST TRAIL

READING DUNE

- 5 STUDY PAVILION
- 6 CO-WORKING PAVILION
- 7 READING PAVILION

RELAX DUNE

- 8 CHILLOUT CORNER
- 9 WEB SEATS
- 10 SWING PAVILION

CLUB 8

- 11 CLUBHOUSE
- **12** PARTY ROOM
- **13** GOURMET KITCHEN
- 14 SONG ROOM 1
- **15** SONG ROOM 2
- **16** THE SIGNATURE TREE
- **17** CO-WORKING LOUNGE
- **18** CLUB LOUNGE
- 19 CLUB GYM
- 20 CHANGING ROOMS
- 21 POOLSIDE BBQ PAVILION
- 22 TERRACE BBQ PAVILION
- **23** 50M LAP POOL
- 24 POOLSIDE DECK
- 25 JACUZZI LOUNGE
- **26** BOARDWALK
- 27 MEANDERING STREAM
- 28 API API BIO POND

THE KIDS' CLUB

- 29 PARTY ROOM
- **30** INTERACTIVE PLAYROOM
- 31 WASHROOM
- 32 FOUNTAIN WATERPLAY33 FOGGY WATERPLAY
- **34** CHILDREN'S POOL
- 35 POOL DECK
- **36** ADVENTURE POOL
- 37 CHILDREN'S PLAY AREA
- 38 WALL CLIMB
- **39** TODDLER PLAYGROUND
- 40 GRILL AREA

GARDEN DUNE

- 41 THE LAWN
- **42** SENSORY GARDEN
- **43** REFLEXOLOGY PATH
- **44** URBAN FARM
- **45** GREENHOUSE PAVILION

WELLNESS DUNE

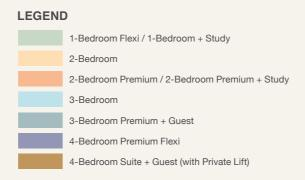
- **46** YOGA DECK
- 47 OPEN GYM
- **48** ZEN PAVILION

OTHERS

- **BC** BIN CENTRE (BASEMENT 1)
- **BM** BULK METER (LEVEL 1)
- PO MINDEF PUDO [PICK-UP & DROP-OFF] (LEVEL 1)
- **SS** SUB-STATION (LEVEL 2)
- **PB** PEDESTRIAN BRIDGE (LEVEL 2)

- **CG** CENTRAL GREENWAY (LEVEL 2)
- **GS** GENSET (LEVEL 3)
- **GH** GUARDHOUSE (LEVEL 3)
- WATER TANK ON ROOF

Unit Distribution



Block 8									
LEVEL	01	02	03	04	05	06	07	80	09
10	CPG3	CPG3	BP1	BPS1	B1	CPG3	DPF1	BP1	AF1
09	CPG3	CPG3	BP1	BPS1	B1	CPG3	SKY	BP1	AF1
08	CPG3	CPG3	BP1	BPS1	B1	CPG3	GARDEN	BP1	AF1
07	CPG3	CPG3	BP1	BPS1	B1	CPG3	DPF1	BP1	AF1
06	CPG3	CPG3	BP1	BPS1	B1	CPG3	DPF1	BP1	AF1
05	CPG3	CPG3	BP1	BPS1	B1	CPG3	DPF1	BP1	AF1
04	CPG3(P)	CPG3(P)	BP1(P)	BPS1(P)	B1(P)	CPG3(P)	DPF1(P)	BP1(P)	AF1(P)

Block 10										
LEVEL	10	11	12	13	14	15	16	17	18	19
10	DSG1	CPG3	AF1	AF1	B3	B3	C1	DPF1-A	B1	BP1
09	DSG1	CPG3	AF1	AF1	B3	В3	C1	SKY	B1	BP1
08	DSG1	CPG3	AF1	AF1	B3	В3	C1	GARDEN	B1	BP1
07	DSG1	CPG3	AF1	AF1	В3	В3	C1	DPF1-A	B1	BP1
06	DSG1	CPG3	AF1	AF1	B3	В3	C1	DPF1-A	B1	BP1
05	DSG1	CPG3	AF1	AF1	В3	В3	C1	DPF1-A	B1	BP1
04	DSG1(P)	CPG3(P)	AF1(P)	AF1(P)	B3(P)	B3(P)	C1(P)	DPF1-A(P)	B1(P)	BP1(P)

Block 12	20	21	22	23	24	25	26	27	28	29
LEVEL	20	21	22	23	24	25	20	21	20	29
11	C1	CPG3	BP1	AF1	BPS1	BP1	CPG2	BP1	B2	AF1
10	C1	CPG3	BP1	AF1	BPS1	BP1	CPG2	BP1	B2	AF1
09	C1	CPG3	BP1	AF1	BPS1	BP1	CPG2	BP1	B2	AF1
08	C1	CPG3	BP1	AF1	BPS1	BP1	CPG2	BP1	B2	AF1
07	C1	CPG3	BP1	AF1	BPS1	BP1	CPG2	BP1	B2	AF1
06	C1	CPG3	BP1	AF1	BPS1	BP1	CPG2	BP1	B2	AF1
05	C1	CPG3	BP1	AF1	BPS1	BP1	CPG2	BP1	B2	AF1
04	C1(P)	CPG3(P)	BP1(P)	AF1(P)	BPS1(P)	BP1(P)	CPG2(P)	BP1(P)	B2(P)	AF1(P)

Block 14										
LEVEL	30	31	32	33	34	35	36	37	38	39
11	CPG1	C3	B2	BP1	B1	CPG3	CPG3	BP1	BP1	B1
10	CPG1	C3	B2	BP1	B1	CPG3	CPG3	BP1	BP1	B1
09	CPG1	C3	B2	BP1	B1	CPG3	CPG3	BP1	BP1	B1
08	CPG1	C3	B2	BP1	B1	CPG3	CPG3	BP1	BP1	B1
07	CPG1	C3	B2	BP1	B1	CPG3	CPG3	BP1	BP1	B1
06	CPG1	C3	B2	BP1	B1	CPG3	CPG3	BP1	BP1	B1
05	CPG1	C3	B2	BP1	B1	CPG3	CPG3	BP1	BP1	B1
04	CPG1(P)	C3(P)	B2(P)	BP1(P)	B1(P)	-	-	BP1(P)	BP1(P)	B1(P)
Block 16										
LEVEL UNIT	40	41	42	43	44	45	46	47	48	49
11	C1	CPG3	BP1	BP1	BP1	C1	C2	AF1	BP1	AF1
10	C1	CPG3	BP1	BP1	BP1	C1	C2	AF1	BP1	AF1
09	C1	CPG3	BP1	BP1	BP1	SKY	C2	AF1	BP1	AF1
08	C1	CPG3	BP1	BP1	BP1	GARDEN	C2	AF1	BP1	AF1
07	C1	CPG3	BP1	BP1	BP1	C1	C2	AF1	BP1	AF1
06	01	CPG3	BP1	BP1	BP1	C1	C2	AF1	BP1	AF1
06	C1	CFG3	ו וט							
05	C1	CPG3	BP1	BP1	BP1	C1	C2	AF1	BP1	AF1
05	C1	CPG3	BP1	BP1	BP1			AF1	BP1	AF1
05 04	C1	CPG3	BP1	BP1	BP1			AF1	BP1	AF1
05 04 Block 18	C1	CPG3	BP1	BP1	BP1			AF1	BP1	AF1
05 04	C1 C1(P)	CPG3(P)	BP1 BP1(P)	BP1	BP1 BP1(P)	C1 -	C2 -	AF1 AF1(P)	BP1 BP1(P)	AF1
05 04 Block 18	C1 C1(P)	CPG3 CPG3(P)	BP1 BP1(P)	BP1 BP1(P)	BP1 BP1(P)	C1 - 55	C2 - 56	AF1 AF1(P)	BP1 BP1(P)	AF1
05 04 Block 18 UNIT	C1 C1(P) 50 C1-A	CPG3 CPG3(P) 51 C1-A	BP1 BP1(P) 52 AS1	BP1 BP1(P) 53 AS1	BP1 BP1(P) 54 DPF1	C1 - 55 C1-A	C2 - 56 B1	AF1 AF1(P) 57 AS1	BP1 BP1(P) 58 AS1	AF1
05 04 Block 18 	C1 C1(P) 50 C1-A C1-A	CPG3 (P) 51 C1-A C1-A	BP1 BP1(P) 52 AS1 AS1	BP1 BP1(P) 53 AS1 AS1	BP1 BP1(P) 54 DPF1 DPF1	C1 - 55 C1-A C1-A	C2 - 56 B1 B1	AF1 AF1(P) 57 AS1 AS1	BP1 BP1(P) 58 AS1 AS1	AF1
05 04 Block 18 UNIT 11 10 09	C1 C1(P) 50 C1-A C1-A	CPG3 CPG3(P) 51 C1-A C1-A C1-A	BP1 BP1(P) 52 AS1 AS1 AS1	BP1 BP1(P) 53 AS1 AS1 AS1	BP1 BP1(P) 54 DPF1 DPF1 SKY	C1 - 55 C1-A C1-A C1-A	C2 - 56 B1 B1 B1	AF1 AF1(P) 57 AS1 AS1 AS1	BP1 BP1(P) 58 AS1 AS1 AS1	AF1
05 04 Block 18 UNIT 11 10 09 08	C1 C1(P) 50 C1-A C1-A C1-A	CPG3 (P) 51 C1-A C1-A C1-A C1-A	BP1 BP1(P) 52 AS1 AS1 AS1 AS1	BP1 BP1(P) 53 AS1 AS1 AS1 AS1	BP1 BP1(P) 54 DPF1 DPF1 SKY GARDEN	C1 - 55 C1-A C1-A C1-A C1-A	C2 - 56 B1 B1 B1 B1	AF1 AF1(P) 57 AS1 AS1 AS1 AS1	BP1 BP1(P) 58 AS1 AS1 AS1 AS1	AF1
05 04 Block 18 UNIT 11 10 09 08 07	C1 C1(P) 50 C1-A C1-A C1-A C1-A	CPG3 CPG3(P) 51 C1-A C1-A C1-A C1-A C1-A	BP1 BP1(P) 52 AS1 AS1 AS1 AS1 AS1	BP1 BP1(P) 53 AS1 AS1 AS1 AS1 AS1 AS1	BP1 BP1(P) 54 DPF1 DPF1 SKY GARDEN DPF1	C1 - 55 C1-A C1-A C1-A C1-A C1-A	C2 - 56 B1 B1 B1 B1 B1 B1	AF1 AF1(P) 57 AS1 AS1 AS1 AS1 AS1	BP1 BP1(P) 58 AS1 AS1 AS1 AS1 AS1	AF1
05 04 Block 18 11 10 09 08 07 06	C1 C1(P) 50 C1-A C1-A C1-A C1-A	CPG3 CPG3(P) 51 C1-A C1-A C1-A C1-A C1-A	BP1 BP1(P) 52 AS1 AS1 AS1 AS1 AS1 AS1	BP1 BP1(P) 53 AS1 AS1 AS1 AS1 AS1 AS1 AS1	BP1 BP1(P) 54 DPF1 DPF1 SKY GARDEN DPF1 DPF1	C1 - 55 C1-A C1-A C1-A C1-A C1-A C1-A	C2 - 56 B1 B1 B1 B1 B1 B1	AF1 AF1(P) 57 AS1 AS1 AS1 AS1 AS1 AS1 AS1	BP1 BP1(P) 58 AS1 AS1 AS1 AS1 AS1 AS1	AF1
05 04 Block 18 LEVEL 11 10 09 08 07 06 05	C1 C1(P) 50 C1-A C1-A C1-A C1-A C1-A C1-A	CPG3 CPG3(P) 51 C1-A C1-A C1-A C1-A C1-A C1-A C1-A	BP1 BP1(P) 52 AS1 AS1 AS1 AS1 AS1 AS1 AS1 AS1	BP1 BP1(P) 53 AS1 AS1 AS1 AS1 AS1 AS1 AS1 AS1	BP1 BP1(P) 54 DPF1 DPF1 SKY GARDEN DPF1 DPF1 DPF1	C1 - 55 C1-A C1-A C1-A C1-A C1-A C1-A C1-A C1-A	C2	AF1 AF1(P) 57 AS1 AS1 AS1 AS1 AS1 AS1 AS1 AS1	BP1 BP1(P) 58 AS1 AS1 AS1 AS1 AS1 AS1 AS1 AS1	AF1
05 04 Block 18 LEVEL 11 10 09 08 07 06 05	C1 C1(P) 50 C1-A C1-A C1-A C1-A C1-A C1-A	CPG3 CPG3(P) 51 C1-A C1-A C1-A C1-A C1-A C1-A C1-A	BP1 BP1(P) 52 AS1 AS1 AS1 AS1 AS1 AS1 AS1 AS1	BP1 BP1(P) 53 AS1 AS1 AS1 AS1 AS1 AS1 AS1 AS1	BP1 BP1(P) 54 DPF1 DPF1 SKY GARDEN DPF1 DPF1 DPF1	C1 - 55 C1-A C1-A C1-A C1-A C1-A C1-A C1-A C1-A	C2	AF1 AF1(P) 57 AS1 AS1 AS1 AS1 AS1 AS1 AS1 AS1	BP1 BP1(P) 58 AS1 AS1 AS1 AS1 AS1 AS1 AS1 AS1	AF1
05 04 Block 18 UNIT 11 10 09 08 07 06 05 04	C1 C1(P) 50 C1-A C1-A C1-A C1-A C1-A C1-A	CPG3 CPG3(P) 51 C1-A C1-A C1-A C1-A C1-A C1-A C1-A	BP1 BP1(P) 52 AS1 AS1 AS1 AS1 AS1 AS1 AS1 AS1	BP1 BP1(P) 53 AS1 AS1 AS1 AS1 AS1 AS1 AS1 AS1	BP1 BP1(P) 54 DPF1 DPF1 SKY GARDEN DPF1 DPF1 DPF1	C1 - 55 C1-A C1-A C1-A C1-A C1-A C1-A C1-A C1-A	C2	AF1 AF1(P) 57 AS1 AS1 AS1 AS1 AS1 AS1 AS1 AS1	BP1 BP1(P) 58 AS1 AS1 AS1 AS1 AS1 AS1 AS1 AS1	AF1
05 04 Block 18 LEVEL UNIT 11 10 09 08 07 06 05 04 Block 20	C1 C1(P) 50 C1-A C1-A C1-A C1-A C1-A C1-A	CPG3 CPG3(P) 51 C1-A C1-A C1-A C1-A C1-A C1-A C1-A C1-	BP1 BP1(P) 52 AS1 AS1 AS1 AS1 AS1 AS1 AS1 AS1	BP1 BP1(P) 53 AS1 AS1 AS1 AS1 AS1 AS1 AS1 AS1 AS1	BP1 BP1(P) 54 DPF1 DPF1 SKY GARDEN DPF1 DPF1 DPF1 DPF1	C1 - 55 C1-A C1-A C1-A C1-A C1-A C1-A C1-A C1-A	C2 - 56 B1	AF1 AF1(P) 57 AS1 AS1 AS1 AS1 AS1 AS1 AS1 AS1 AS1	BP1 BP1(P) 58 AS1 AS1 AS1 AS1 AS1 AS1 AS1 AS1	AF1
05 04 Block 18 LEVEL 11 10 09 08 07 06 05 04 Block 20 LEVEL UNIT	C1 C1(P) 50 C1-A C1-A C1-A C1-A C1-A C1-A C1-A C1-A	CPG3 CPG3(P) 51 C1-A C1-A C1-A C1-A C1-A C1-A C1-A C1-	BP1 BP1(P) 52 AS1 AS1 AS1 AS1 AS1 AS1 AS1 AS1 AS1	BP1 BP1(P) 53 AS1	BP1 BP1(P) 54 DPF1 DPF1 SKY GARDEN DPF1 DPF1 DPF1 DPF1(P)	C1 - 55 C1-A C1-A C1-A C1-A C1-A C1-A C1-A C1-A	C2 56 B1 B1 B1 B1 B1 B1 B1 B1 B1 B	AF1 AF1(P) 57 AS1	BP1 BP1(P) 58 AS1 AS1 AS1 AS1 AS1 AS1 AS1 AS1	AF1

DSG2

DSG2

DSG2

C1-A

C1-A DSG2(P) C1-A(P) B2(P)

BP1

BP1

BP1

BP1(P)

B1

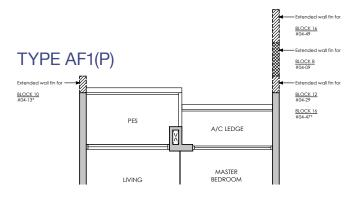
BP1(P)

AS1

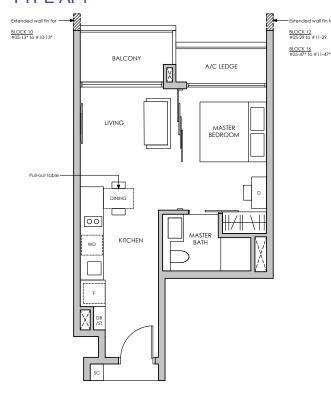
AS1

AS1

AS1(P)



TYPE AF1



TYPE AF1(P)

48 sq m / 517 sq ft

INCLUSIVE OF 5 SQM PES & 3 SQM A/C LEDGE

BLK 8	#04-09
BLK 10	#04-12* #04-13*
BLK 12	#04-23* #04-29
BLK 16	#04-47*

#04-49

TYPE AF1

48 sq m / 517 sq ft

INCLUSIVE OF 5 SQM BALCONY & 3 SQM A/C LEDGE

BLK 8	#05-09 TO #10-09
BLK 10	#05-12* TO #10-12* #05-13* TO #10-13*
BLK 12	#05-23* TO #11-23* #05-29 TO #11-29
BLK 16	#05-47* TO #11-47* #05-49 TO #11-49

LEGEND:

D - Dresser SC - Shoe Cabinet F - Fridge WD - Washer cum Dryer DB/ST - Distribution Board/Store

* MIRROR IMAGE

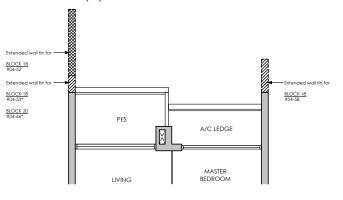
BLOCK 19

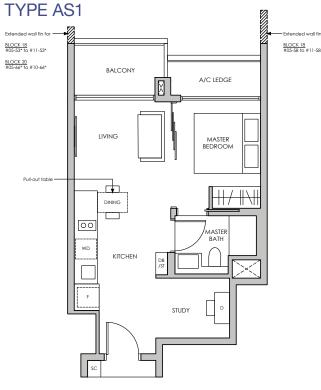
BLOCK

KEY PLAN NOT TO SCALE 5M

5M

TYPE AS1(P)





TYPE AS1

50 sq m / 538 sq ft INCLUSIVE OF 5 SQM PES & 3 SQM A/C LEDGE

TYPE AS1(P)

BLK 18 #04-52 #04-53* #04-57*

#04-58 BLK 20 #04-66*

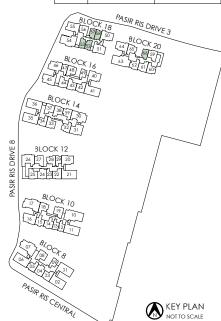
F0 ---- / F00 ---

50 sq m / 538 sq ft INCLUSIVE OF 5 SQM BALCONY & 3 SQM A/C LEDGE

BLK 18 #05-52 TO #11-52 #05-53* TO #11-53* #05-57* TO #11-57* #05-58 TO #11-58 BLK 20 #05-66* TO #10-66*

LEGEND:

D - Dresser SC - Shoe Cabinet F - Fridge WD - Washer cum Dryer DB/ST - Distribution Board/Store



TYPE B1(P) Living Bedroom 2 Extended wall fin for BLOCK 18 Extended wall fin for BLOCK 18 EXTENDED Extended wall fin for BLOCK 18 EXTENDED EXTENDED



TYPE B1(P)

66 sq m / 710 sq ft INCLUSIVE OF 5 SQM PES & 3 SQM A/C LEDGE

BLK 8	#04-05
BLK 10	#04-18
BLK 14	#04-34 #04-39*
BLK 18	#04-56*
BLK 20	#04-60* #04-62

LEGEND:

D - Dresser SC - Shoe Cabinet F - Fridge WD - Washer cum Dryer

TYPE B1

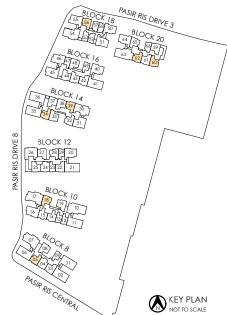
DB/ST - Distribution Board/Store

66 sq m / 710 sq ft

INCLUSIVE OF 5 SQM BALCONY & 3 SQM A/C LEDGE

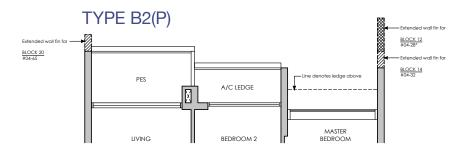
BLK 8	#05-05 TO #10-05
BLK 10	#05-18 TO #10-18
BLK 14	#05-34 TO #11-34 #05-39* TO #11-39*
BLK 18	#05-56* TO #11-56*
BLK 20	#05-60* TO #10-60* #05-62 TO #10-62

* MIRROR IMAGE

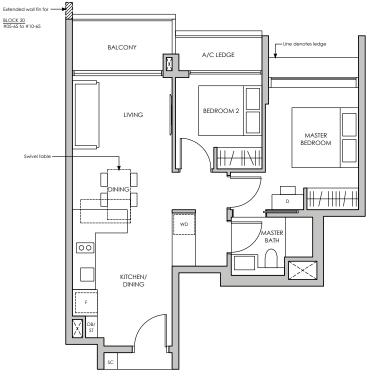


5M

5M



TYPE B2



TYPE B2(P)

67 sq m / 721 sq ft INCLUSIVE OF 5 SQM PES

& 3 SQM A/C LEDGE

BLK 12 #04-28* BLK 14 #04-32 BLK 20 #04-65

TYPE B2

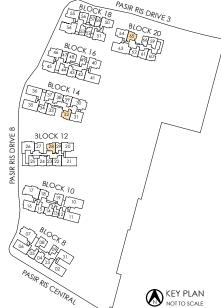
67 sq m / 721 sq ft

INCLUSIVE OF 5 SQM BALCONY & 3 SQM A/C LEDGE

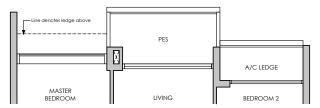
BLK 12 #05-28* TO #11-28* BLK 14 #05-32 TO #11-32 BLK 20 #05-65 TO #10-65

LEGEND:

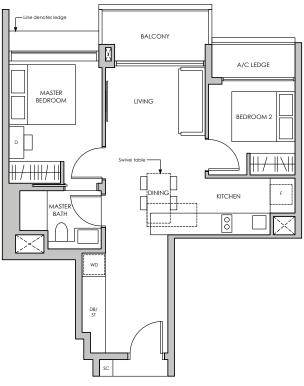
D - Dresser SC - Shoe Cabinet F - Fridge WD - Washer cum Dryer DB/ST - Distribution Board/Store



TYPE B3(P)



TYPE B3



TYPE B3(P)

66 sq m / 710 sq ft INCLUSIVE OF 5 SQM PES & 3 SQM A/C LEDGE

BLK 10 #04-14 #04-15*

TYPE B3

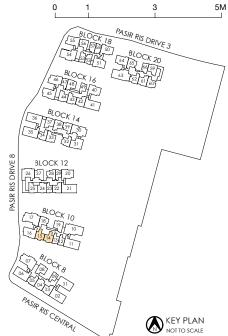
66 sq m / 710 sq ft INCLUSIVE OF 5 SQM BALCONY & 3 SQM A/C LEDGE

BLK 10 #05-14 TO #10-14 #05-15* TO #10-15*

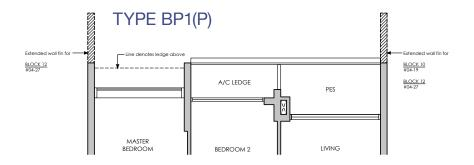
LEGEND:

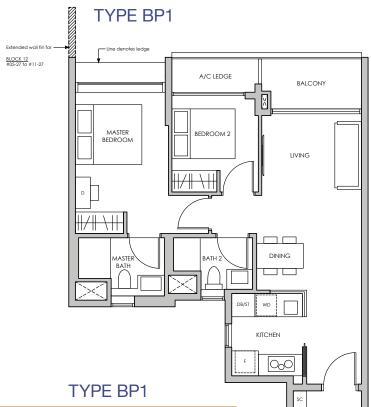
D - Dresser SC -F - Fridge WD

SC - Shoe Cabinet WD - Washer cum Dryer DB/ST - Distribution Board/Store



5M





TYPE BP1(P)

72 sq m / 775 sq ft INCLUSIVE OF 5 SQM PES & 3 SQM A/C LEDGE

BLK 8 #04-03* #04-08* BLK 10 #04-19 BLK 12 #04-22* #04-25 #04-27 BLK 14 #04-33 #04-37* #04-38* BLK 16 #04-42* #04-43 #04-44 #04-48*

BLK 20 #04-59

LEGEND: D - Dresser

F - Fridge

#04-61*

SC - Shoe Cabinet

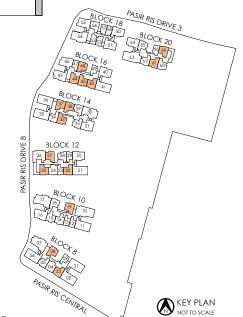
WD - Washer cum Dryer

72 sq m / 775 sq ft

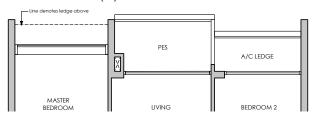
INCLUSIVE OF 5 SQM BALCONY & 3 SQM A/C LEDGE

#05-03* TO #10-03* BLK 8 #05-08* TO #10-08* BLK 10 #05-19 TO #10-19 #05-22* TO #11-22* BLK 12 #05-25 TO #11-25 #05-27 TO #11-27 BLK 14 #05-33 TO #11-33 #05-37* TO #11-37* #05-38* TO #11-38* BLK 16 #05-42* TO #11-42* #05-43 TO #11-43 #05-44 TO #11-44 #05-48* TO #11-48* BLK 20 #05-59 TO #10-59 #05-61* TO #10-61*

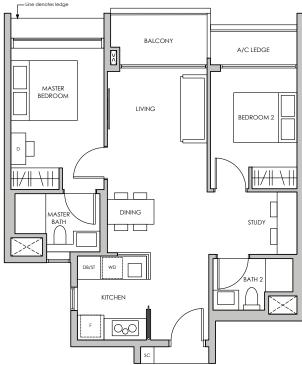
DB/ST - Distribution Board/Store



TYPE BPS1(P)



TYPE BPS1



TYPE BPS1(P)

77 sq m / 829 sq ft INCLUSIVE OF 5 SQM PES & 3 SQM A/C LEDGE

BLK 8 #04-04 BLK 12 #04-24*

TYPE BPS1

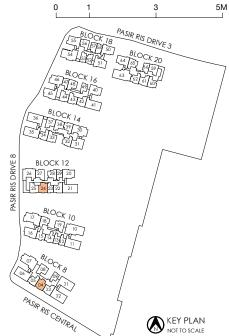
77 sq m / 829 sq ft INCLUSIVE OF 5 SQM BALCONY & 3 SQM A/C LEDGE

BLK 8 #05-04 TO #10-04 BLK 12 #05-24* TO #11-24*

LEGEND:

D - Dresser SC - S F - Fridge WD -

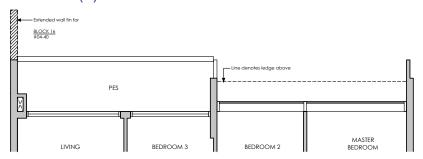
SC - Shoe Cabinet WD - Washer cum Dryer DB/ST - Distribution Board/Store



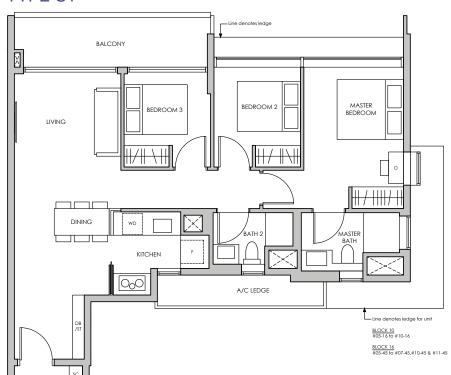
5M

KEY PLAN

TYPE C1(P)



TYPE C1



TYPE C1(P)

99 sq m / 1066 sq ft

INCLUSIVE OF 10 SQM PES & 6 SQM A/C LEDGE

BLK 10 #04-16 BLK 12 #04-20 BLK 16 #04-40

TYPE C1

99 sq m / 1066 sq ft

INCLUSIVE OF 10 SQM BALCONY & 6 SQM A/C LEDGE

BLK 10 #05-16 TO #10-16 BLK 12 #05-20 TO #11-20 BLK 16 #05-40 TO #11-40

#05-45 TO #07-45, #10-45 & #11-45

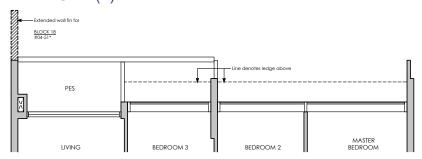
LEGEND:

D - Dresser SC - Shoe Cabinet F - Fridge WD - Washer cum Dryer DB/ST - Distribution Board/Store

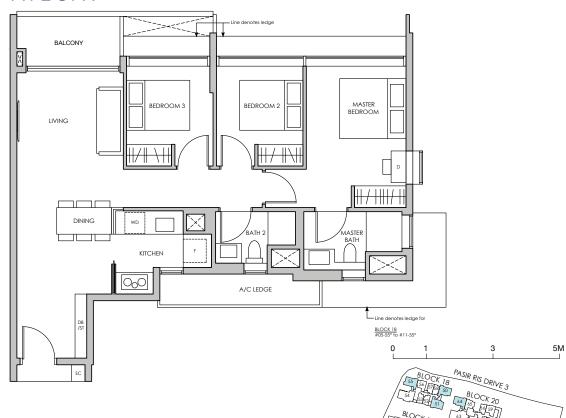
* MIRROR IMAGE

PASIR RIS DRIVE 8

TYPE C1-A(P)



TYPE C1-A



TYPE C1-A(P)

95 sq m / 1023 sq ft INCLUSIVE OF 5 SQM PES & 5 SQM A/C LEDGE

BLK 18 #04-50 #04-51* #04-55* BLK 20 #04-64*

TYPE C1-A

95 sq m / 1023 sq ft

INCLUSIVE OF 5 SQM BALCONY & 5 SQM A/C LEDGE

BLK 18 #05-50 TO #11-50 #05-51* TO #11-51* #05-55* TO #11-55* BLK 20 #05-64* TO #07-64* & #10-64*

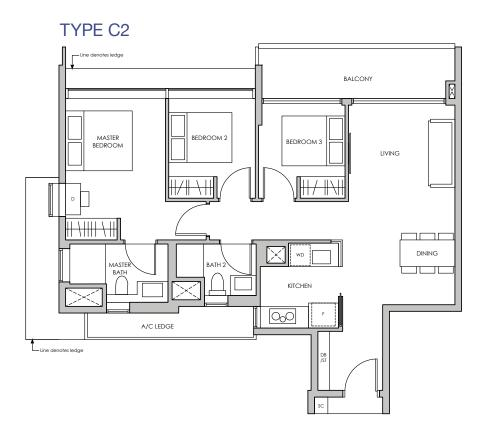
LEGEND:

D - Dresser SC - Shoe Cabinet F - Fridge WD - Washer cum Dryer DB/ST - Distribution Board/Store

* MIRROR IMAGE

KEY PLAN NOT TO SCALE

PASIR RIS DRIVE 8



TYPE C2

98 sq m / 1055 sq ft INCLUSIVE OF 10 SQM BALCONY & 5 SQM A/C LEDGE

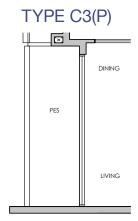
BLK 16 #05-46 TO #11-46

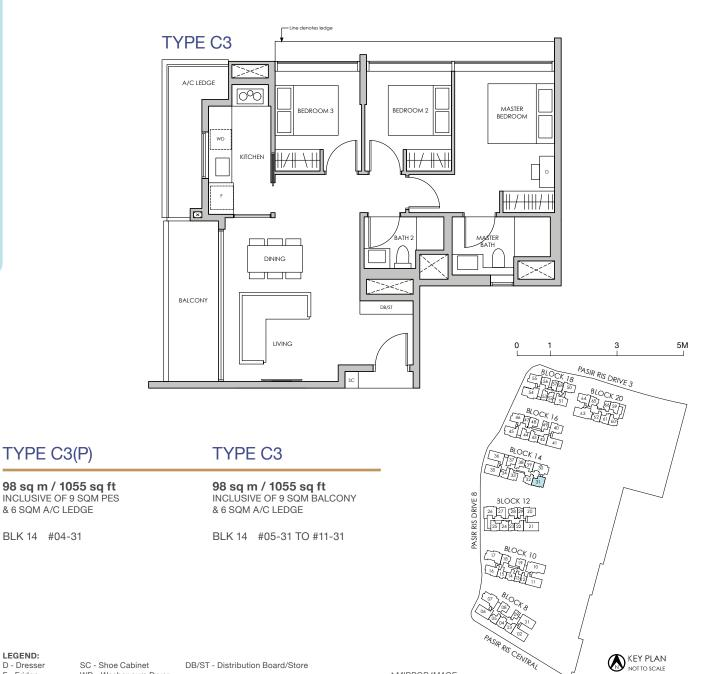
5M PASIR RIS DRIVE 8 KEY PLAN NOT TO SCALE

LEGEND:

D - Dresser SC - Shoe Cabinet F - Fridge WD - Washer cum Dryer

DB/ST - Distribution Board/Store





* MIRROR IMAGE

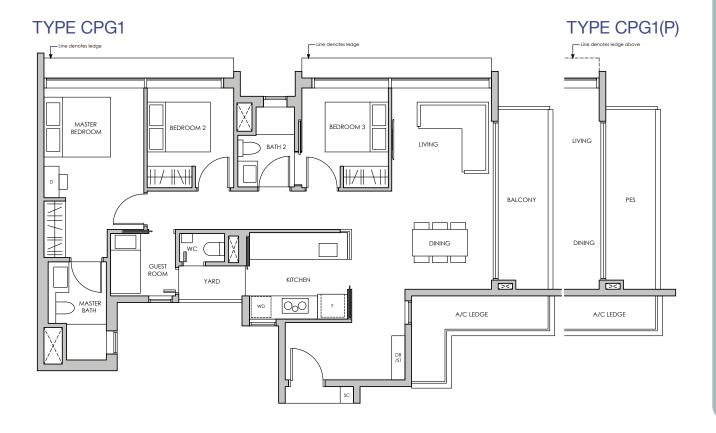
LEGEND:

TYPE C3(P)

& 6 SQM A/C LEDGE

BLK 14 #04-31

D - Dresser SC - Shoe Cabinet F - Fridge WD - Washer cum Dryer DB/ST - Distribution Board/Store



TYPE CPG1(P)

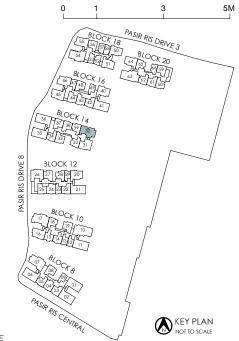
119 sq m / 1281 sq ft INCLUSIVE OF 10 SQM PES & 6 SQM A/C LEDGE

BLK 14 #04-30

TYPE CPG1

119 sq m / 1281 sq ft INCLUSIVE OF 10 SQM BALCONY & 6 SQM A/C LEDGE

BLK 14 #05-30 TO #11-30

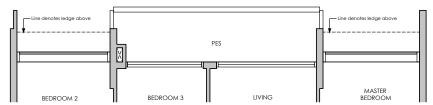


LEGEND:

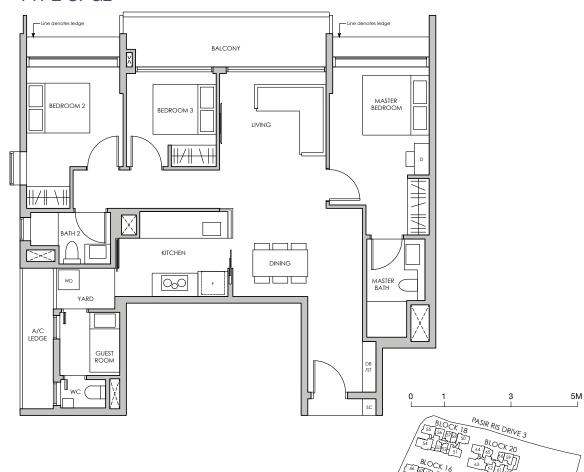
D - Dresser SC - Shoe Cabinet
F - Fridge WD - Washer cum Dryer

DB/ST - Distribution Board/Store

TYPE CPG2(P)



TYPE CPG2



TYPE CPG2(P)

117 sq m / 1259 sq ft INCLUSIVE OF 10 SQM PES & 5 SQM A/C LEDGE

BLK 12 #04-26

TYPE CPG2

117 sq m / 1259 sq ft INCLUSIVE OF 10 SQM BALCONY & 5 SQM A/C LEDGE

BLK 12 #05-26 TO #11-26

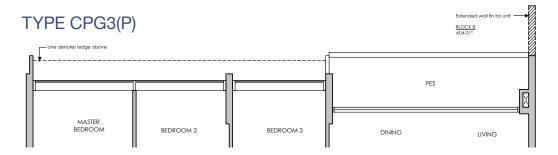
LEGEND:

D - Dresser F - Fridge SC - Shoe Cabinet WD - Washer cum Dryer DB/ST - Distribution Board/Store

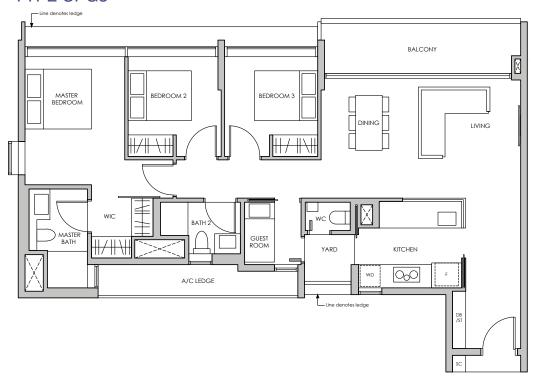
* MIRROR IMAGE

PASIR RIS DRIVE 8

KEY PLAN NOT TO SCALE



TYPE CPG3



TYPE CPG3(P)

121 sq m / 1302 sq ft INCLUSIVE OF 10 SQM PES & 7 SQM A/C LEDGE

BLK 8 #04-01* #04-02 #04-06* BLK 10 #04-11 BLK 12 #04-21 BLK 16 #04-41

DEIX 10 #01 11

SC - Shoe Cabinet

WD - Washer cum Dryer

LEGEND: WIC - Walk-in-Closet

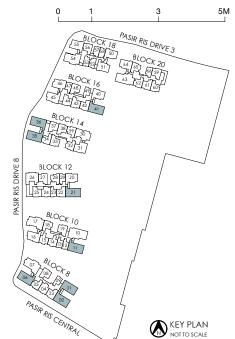
F - Fridge

TYPE CPG3

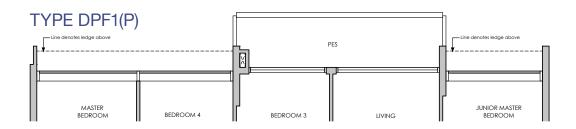
121 sq m / 1302 sq ft INCLUSIVE OF 10 SQM BALCONY & 7 SQM A/C LEDGE

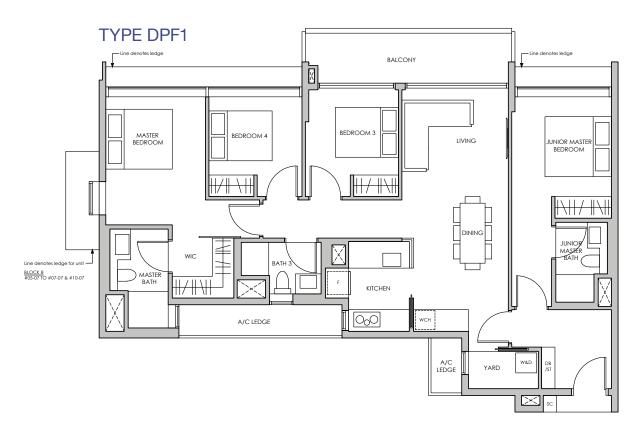
BLK 8 #05-01* TO #10-01* #05-02 TO #10-02 #05-06* TO #10-06* BLK 10 #05-11 TO #10-11 BLK 12 #05-21 TO #11-21 BLK 14 #05-35* TO #11-35* #05-36 TO #11-36 BLK 16 #05-41 TO #11-41

DB/ST - Distribution Board/Store



All plans are subjected to amendments as may be approved by the relevant authorities. Floor areas are approximate measurements and are subjected to final survey.





TYPE DPF1(P)

136 sq m / 1464 sq ft INCLUSIVE OF 10 SQM PES & 8 SQM A/C LEDGE

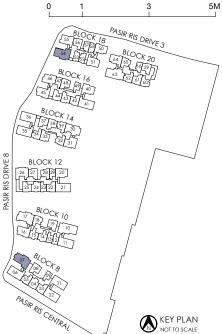
BLK 8 #04-07 BLK 18 #04-54*

TYPE DPF1

136 sq m / 1464 sq ft INCLUSIVE OF 10 SQM BALCONY & 8 SQM A/C LEDGE

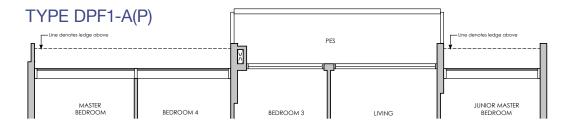
BLK 8 #05-07 TO #07-07 & #10-07 BLK 18 #05-54* TO #07-54*, #10-54* & #11-54*

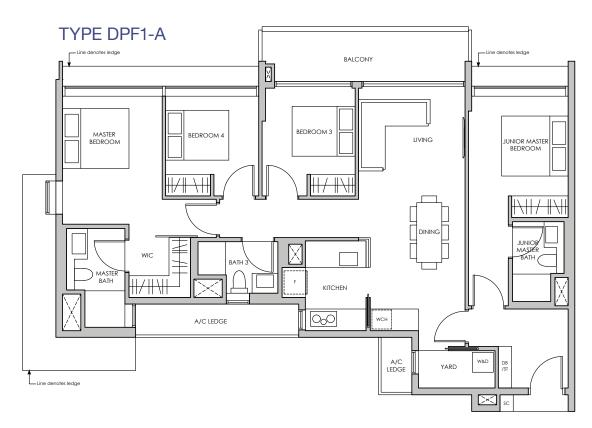
1-54*



LEGEND:

WIC - Walk-in-Closet F - Fridge SC - Shoe Cabinet W&D - Washer & Dryer DB/ST - Distribution Board/Store WCH - Wine Chiller





TYPE DPF1-A(P)

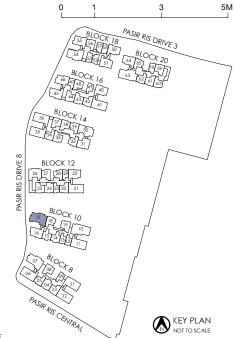
136 sq m / 1464 sq ft INCLUSIVE OF 10 SQM PES & 8 SQM A/C LEDGE

BLK 10 #04-17

TYPE DPF1-A

136 sq m / 1464 sq ft INCLUSIVE OF 10 SQM BALCONY & 8 SQM A/C LEDGE

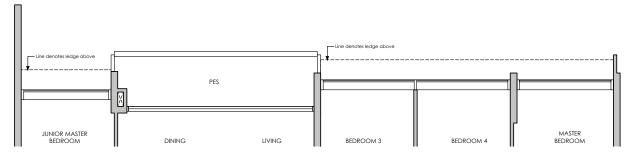
BLK 10 #05-17 TO #07-17 & #10-17



LEGEND:

WIC - Walk-in-Closet F - Fridge SC - Shoe Cabinet W&D - Washer & Dryer DB/ST - Distribution Board/Store WCH - Wine Chiller

TYPE DSG1(P)



TYPE DSG1



TYPE DSG1(P)

144 sq m / 1550 sq ft INCLUSIVE OF 10 SQM PES, 8 SQM A/C LEDGE & PRIVATE LIFT LOBBY 5 SQM

BLK 10 #04-10

TYPE DSG1

144 sq m / 1550 sq ft INCLUSIVE OF 10 SQM BALCONY, 8 SQM A/C LEDGE & PRIVATE LIFT LOBBY 5 SQM

BLK 10 #05-10 TO #10-10

LEGEND:

WIC - Walk-in-Closet F - Fridge

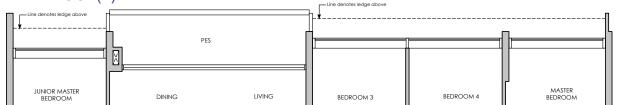
SC - Shoe Cabinet W&D - Washer & Dryer DB/ST - Distribution Board/Store WCH - Wine Chiller

* MIRROR IMAGE

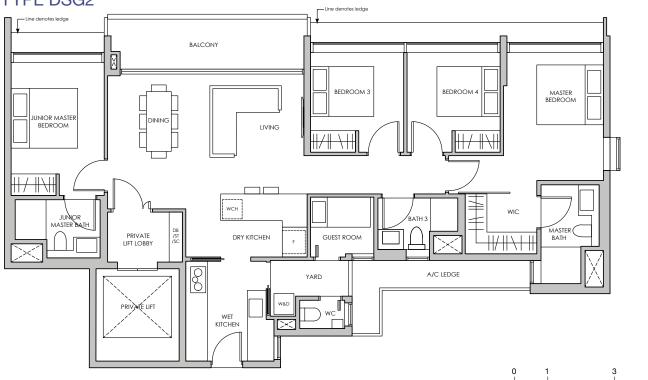
PASIR RIS DRIVE 8

KEY PLAN

TYPE DSG2(P)



TYPE DSG2



TYPE DSG2(P)

143 sq m / 1539 sq ft INCLUSIVE OF 10 SQM PES, 8 SQM A/C LEDGE & PRIVATE LIFT LOBBY 3 SQM

BLK 20 #04-63

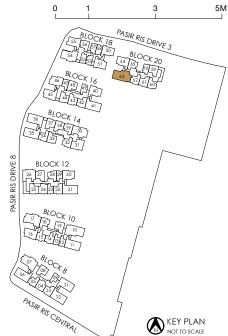
TYPE DSG2

143 sq m / 1539 sq ft INCLUSIVE OF 10 SQM BALCONY, 8 SQM A/C LEDGE & PRIVATE LIFT LOBBY 3 SQM

BLK 20 #05-63 TO #10-63

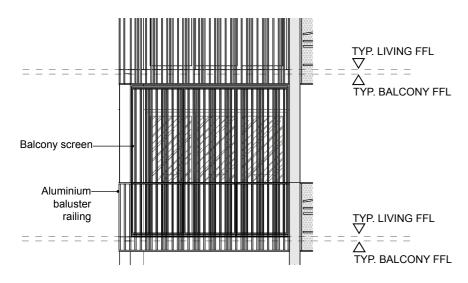
LEGEND:

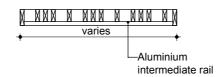
WIC - Walk-in-Closet F - Fridge SC - Shoe Cabinet W&D - Washer & Dryer DB/ST - Distribution Board/Store WCH - Wine Chiller



Annexure

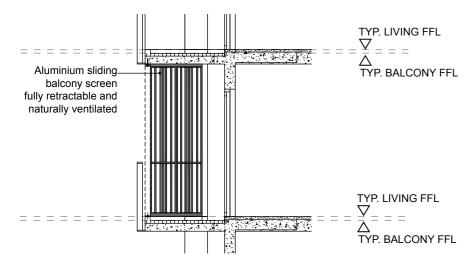
APPROVED BALCONY SCREEN





Sliding panel detail

Front Elevation





Approved balcony screen

- 1. The balcony shall not be enclosed unless with approved balcony screen.
- 2. The cost of screen and installation shall be borne by purchaser.

Premium Provisions

Every home in Pasir Ris 8 is created with your needs in mind. Your kitchen comes equipped with premium Bosch appliances, and your bathroom with branded fittings by Duravit (ME by Philippe Starck), Geberit, and Grohe.



Kitchen Appliances

Wares and Fittings











(For 3BR and 4BR units only)

JOINTLY DEVELOPED BY

JOINTLY DEVELOPED BY



Allgreen Properties Limited (Allgreen) is the real estate arm of the Kuok Group in Singapore. Since its incorporation in 1986, Allgreen has developed a diversified portfolio of properties comprising residential and mixed-use developments with retail malls, offices, and serviced apartments.

Our more iconic and well-known residential developments include Yong An Park, Regency Park, Tiara, Queens, VIVA, and SkySuites@Anson. Allgreen's portfolio of mixed-use developments includes Great World City, Tanglin Mall, and Tanglin Place. Our flagship Great World City is one of Singapore's largest integrated developments.

Our latest residential development, The Bukit Timah Collection, is made up of Fourth Avenue Residences, Juniper Hill, and Royalgreen. Thoughtfully curated, this collection represents the best of Prime District 10 living in the heart of Bukit Timah.



FOURTH AVENUE RESIDENCES

Fourth Avenue



JUNIPER HILL

•
Ewe Boon Road



GREAT WORLD

•
Kim Seng Promenade



ROYALGREEN

•

Anamalai Ave



Kerry Properties (HKEx: 683) is a leading property investment and development company in Asia. Leveraging its decades of experience, expertise, and brand equity in property development, the company focuses on building high-quality residences and mixed-use projects in prime locations of the major cities. It also owns and operates a premier investment portfolio of office, commercial, and residential properties in prestigious neighbourhoods.



BEIJING KERRY CENTRE

•
Beijing



KERRY CENTRE

Hong Kong



JING AN KERRY CENTRE

•
Shanghai



QIANHAI KERRY CENTRE

•
Shenzhen